

# Bringing Open Data to the Community

John Cruz February 2, 2017 New Partners for Smart Growth



## National Neighborhood Indicators Partnership

- Collaborative effort of Urban Institute and 32 local data intermediaries since 1995.
- NNIP partners help local actors use neighborhood data to improve communities through policy, planning, and advocacy
  - Trusted and engaged institutions
  - Relevant and high-quality data across topics

## National Neighborhood Indicators Partnership

Better Data. Better Decisions. Better Communities.



### Rise

- Rise works to "build more equitable St. Louis Neighborhoods"
- Low moderate income home builder
  - Real Estate Consultant, predevelopment lender
- Technical assistance and consulting provider to local Community Development Orgs and Local Governments
- Data intermediary between civic data and the public

# Pittsburgh Build capacity and community

Data is people. We create data every day.

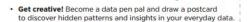
Data can change YOUR life and your neighborhood.



Saturday, October 22 | 10:30 am - 3:30 pm

Carnegie Library of Pittsburgh – Main 4400 Forbes Avenue, Pittsburgh PA, 15213

Explore drop-in activities about the data in your life at this community fair!



- What's your data footprint? Find out what companies can access information about you and how you can protect it.
- Go on an open data scavenger hunt! Who is your council person? How many people in your neighborhood reported potholes? What restaurants passed their inspections?
- What's your burning question about Pittsburgh? Ask researchers, government staff and librarians.
- Are you starting a business, writing a grant or advocating for change in your neighborhood? Find and use community data.
- Have you ever seen a map, chart or infographic in the news?
   Learn to understand and create data stories.

Presented in partnership with the University of Pittsburgh Center for Social and Urban Research, home of the Western Pennsylvania Regional Data Center, Southwestern Pennsylvania Community Profiles and Pittsburgh Today.



University of Pittsburgh

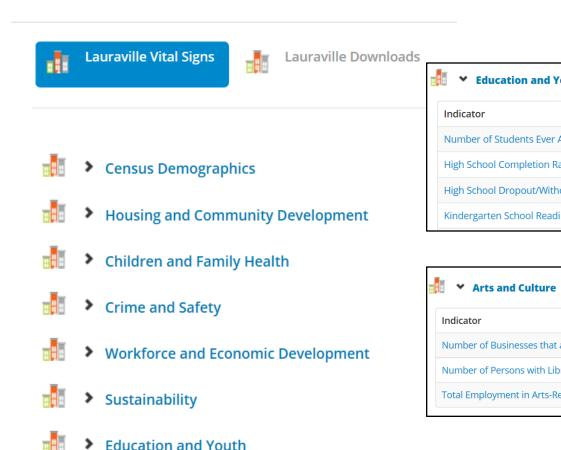
### Data 101 training



## Baltimore Improve data quality & usefulness



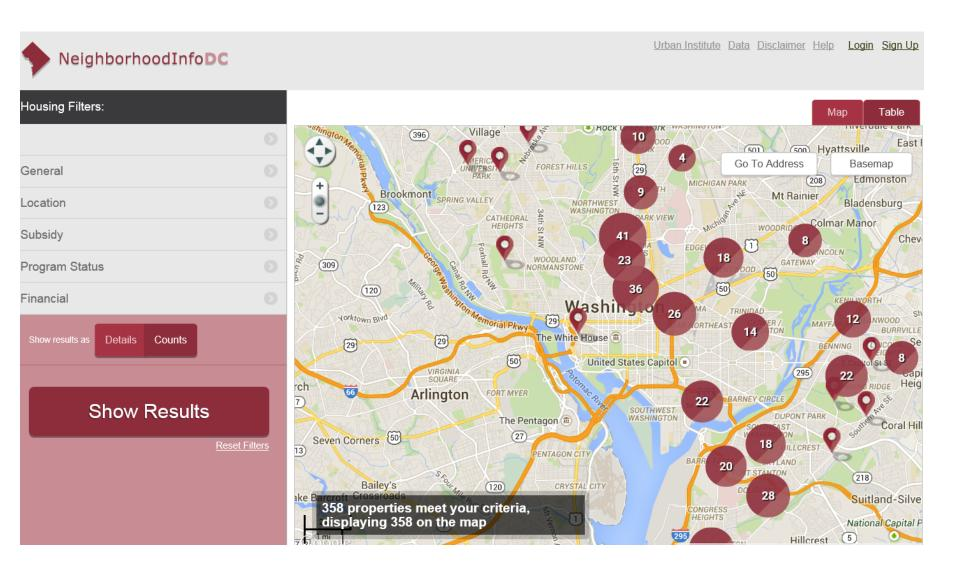




Education and Youth Copy	CSV
Indicator	2012
Number of Students Ever Attended 1st - 5th Grade	528
High School Completion Rate	80.5
High School Dropout/Withdrawl Rate	2.1
Kindergarten School Readiness	78.6

Arts and Culture	Copy
Indicator	<b>2012</b>
Number of Businesses that are Arts-Related per 1,000 residents	0.1
Number of Persons with Library Cards per 1,000 Residents	237.3
Total Employment in Arts-Related Businesses	2

# Washington, DC Preserving affordable housing in DC



## www.neighborhoodindicators.org



My Dashboard



More options

**Home** 

About NNIP

**Partners** 

**Activities** 

Library

**Get Involved** 

Data & Tech





**Featured Content** 

#### NNIP Partners Gather in St. Louis

NNIP hosts invitation-only periodic meetings to strengthen our peer learning network and advance the agenda of our network. Review the presentations, meeting materials and session videos...

[Read More]









Minneapolis-St. Paul Partner Profile Addressing Chronic Absenteeism BNIA-JFI in the Classroom

Home About NNIP Partners Activities Library Get Involved Data & Tech



#### Home » Activities » Issue Areas

#### Issue Areas

NNIP Partners make important contributions to their communities on a variety of issues. The pages below highlight and organize the work NNIP partners have done, bringing together activities, published products, and cross-site projects related to each topic. We'll list additional issue areas as our partners add new examples, so check back often

If you are interested in topics not displayed here, use the site's general search box.





#### Absenteeism

Absenteeism is an important indicator of how well children will perform in school. A number of our partners are helping school districts understand chronic absenteeism in their communities. [read more]



#### Affordable Housing

Community groups and policy makers have expressed a strong interest in maintaining and improving the stock of affordable housing in NNIP communities. Our partners research and report on the availability of affordable housing, the costs and benefits of gentrification, rent control, and reflect more broadly on how access to affordable housing ... [read more]



#### Arts and Culture

Among the many factors contributing to the vitality of a city, arts and culture lie at the forefront. NNIP partners have been using arts and culture indicators to inform public policy, contribute to economic development and assess educational programs. In addition to

# Civic Tech and Data Collaborative Cross-site Project

- How can we harness the power of data and technology to increase efficiency, equity, and effectiveness of policies and programs that will benefit the most vulnerable urban residents?
- Three local pilots and four learning sites





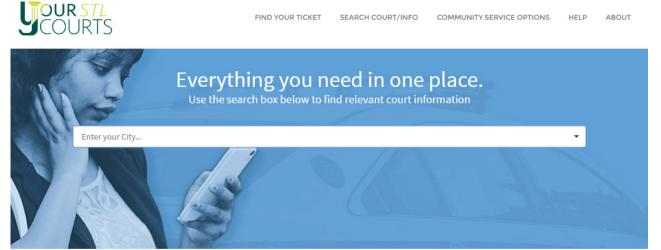


### MacArthur Foundation

Project website:

http://www.neighborhoodindicators.org/activities/projects/civic-tech-and-data-collaborative

## CivTech St. Louis http://www.civtechstl.com/



Use the options below to find your ticket information

I have my driver's license

number.











©2016-2017 CivTech St. Louis

I know where I got my ticket.



I have my ticket number.

Home Info Help About Legal Info Privacy Policy

### Want to learn more?

- Come to the "Smart Cities for Non-Techies" Panel!
- Tomorrow, 10:30 in Majestic B

## Supporting Roles in Open Data



- Build Capacity
- Improve Data Quality and Usefulness
- Demonstrate Value

## Follow us on Twitter @NNIPHQ



For more information about NNIP, visit www.neighborhoodindicators.org or email Kathy Pettit at kpettit@urban.org

For more information on Open Data in St. Louis or Rise email John Cruz at johnc@risestl.org